2009-2010 Gladstone Student Survey Results Overview



Date: 6/13/2010 6:18 PM PST Responses: Completes Filter: No filter applied

1.	What grade are you in right now?		
2		56	19%
3		62	21%
4		79	27%
5		92	32%
	Total	289	100%

2. When I need something I feel like I can talk to

Strongly agree	Agree	Disagree	Strongly disagree				
115	116	34	8				
42%	42%	12%	3%				
157	104	12	3				
57%	38%	4%	1%				
54	119	78	11				
21%	45%	30%	4%				
66	111	67	22				
25%	42%	25%	8%				
92	130	27	16				
35%	49%	10%	6%				
100	108	43	16				
37%	40%	16%	6%				
48	83	73	62				
18%	31%	27%	23%				
44	91	77	52				
17%	34%	29%	20%				
249	29	2	2				
88%	10%	1%	1%				
	115 42% 157 57% 54 21% 66 25% 200 37% 100 37% 48 18% 48 18% 249	115 116 42% 42% 157 104 57% 38% 54 119 21% 45% 66 111 25% 42% 92 130 35% 49% 100 108 37% 83 18% 31% 17% 34% 249 29	115 42%116 42%34 12%115 42%116 42%12 12%157 57%104 38%12 4%54 21%119 45%78 30%66 25%111 45%67 25%92 35%130 49%27 10%100 37%108 40%43 16%111 48 18%31% 31%73 27%444 17%91 34%77 29%24929 22				

3. Pick the statement that best tells your thoughts about the morning breakfast program at Gladstone (Pick one answer).

I eat breakfast at school most

30

10%

mornings.			
I eat breakfast at school once in a while.		22	8%
I eat breakfast at home before coming to school most every day.		216	74%
I generally don't eat breakfast in the morning.		25	9%
	Total	293	100%

4. How often do you e	at in the cafeteria?		0
Every day		46	16%
Most days		77	26%
Once in a while		61	21%
Rarely		64	22%
Never		45	15%
	Total	293	100%

5. What is your op	pinion of the salad bar?		
It's super, have it more days next year		118	40%
It's great, keep it the same for next year		76	26%
It's okay, I don't really care if it is there		36	12%
I don't eat at the salad bar		64	22%
	Total	294	100%

6. On average how much time do you spend doing homework each night (not including reading time)?						
0-30	0-30 minutes 192 65%					
31-60	31-60 minutes 95 32%					
61-90	0 minutes		11	4%		

How often do you read by yourself or with someone else at home for 15-20 minutes or more?

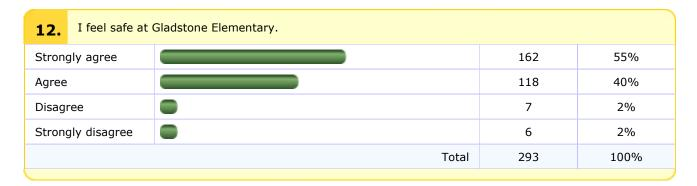
8.			
One day a week		23	8%
Two or three days a week		35	12%
Four days a week		26	9%
Five days a week		62	21%
Every day		115	39%
Other, please share		33	11%
	Total	294	100%

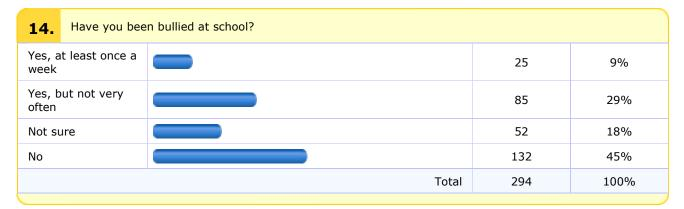
Too Little134%About right22778%Too much5218%	9. Generally, the amount of homework I get is					
Too much 52 18%	Too Little		13	4%		
	About right		227	78%		
	Too much		52	18%		
Total 292 100%		Total	292	100%		

It is important and			
it is helpful practice to help me learn		190	65%
It is okay but hard to get it all done		99	34%
It feels like busy work and not very helpful		32	11%
Homework is a struggle every day		34	12%
My parents don't really care if I do it or not	•	6	2%
My teacher makes too big of a deal about homework		29	10%
I don't have time to do it because of other activities/practices		33	11%
Other, please share		39	13%

11. How prepared were you for the California Standards Tests (CST)?

Very well prepared		165	56%
Prepared		97	33%
Kind of prepared		26	9%
Not prepared		6	2%
	Total	294	100%





15. If you have been bullied, did you ask an adult for help?					
Yes		118	42%		
No		62	22%		
Other, please share		102	36%		
	Total	282	100%		

16. If someone bothers you at school, how do you handle it? (check all that apply)				
Take care of it myself10436%				
Talk to my teacher		129	44%	
Talk to another teacher		50	17%	
Talk to the office		59	20%	

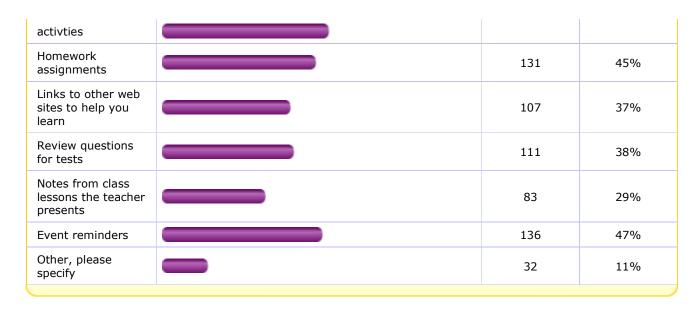
Talk to the noon aides	117	40%
Talk to Ms. Shapiro	99	34%
Talk to my parent (s)	141	48%
Nothing	14	5%
Other, please share	28	10%

17. Are you allowed on the computer at home			
Yes		272	93%
No		15	5%
We don't have a computer at home	•	7	2%
	Total	294	100%

18. How frequently do you look at the Gladstone Website?			
Daily		13	4%
Weekly		43	15%
Once in a while		158	54%
Never		80	27%
	Total	294	100%

19. How frequently do you look at your teacher's Website?			
Daily 🧰	18	6%	
Weekly	43	15%	
Once in a while	95	32%	
Never	70	24%	
My teacher doesn't have a class website	67	23%	
Total	293	100%	

20.	20. What things would you like to find on the Gladstone Website? (Check all that apply)			
Event	pictures		133	46%
Lunch	n menu		166	57%
Calen	dar of		142	49%



21. On a scale of 1 to 4 how would you rate your feelings about each of the following				
Top number is the count of respondents selecting the option. Bottom % is percent of the total respondents selecting the option.	1Bad	2Not so good	3Good	4Really good
The effort you put into	8	12	102	167
your school work?	3%	4%	35%	58%
Having friends at school.	8	13	67	201
	3%	4%	23%	70%
The help you get from adults at school.	10	27	125	124
	3%	9%	44%	43%
The importance of learning to read.	7	9	56	213
	2%	3%	20%	75%
Overall, how good was your year this year?	6 2%	16 6%	92 32%	173 60%

Products & Services | About Us | Support/Help | Zoomerang Forums

© 2010 Copyright MarketTools Inc. All Rights Reserved. | Privacy Policy | Terms Of Use